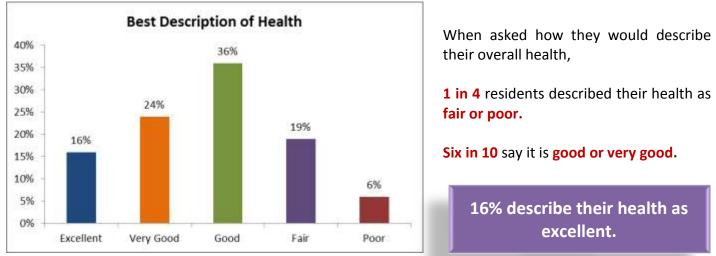
## **General Health in Bay County**

2012 Community Health Assessment Data at a Glance

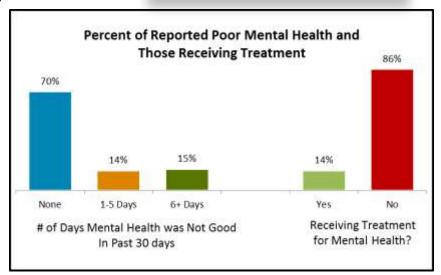


Source: 2012 Bay County Phone Survey, Lake Research Partners

Nearly **3** in **10** residents say their mental health has been not good on at least **1** day in the last 30 days.

While **15%** report their mental health has not been good on **6 or more** days in the last 30 days.

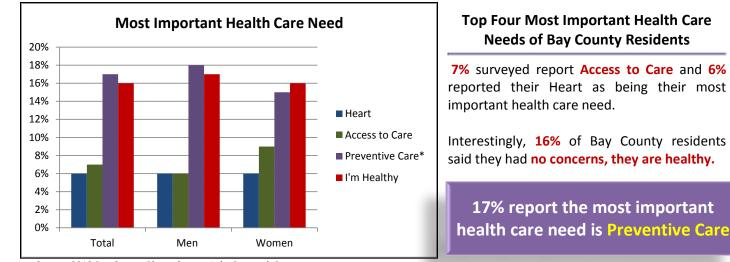
Just 14% say they are receiving treatment for mental health.



BAY COUNTY

Health Department

Source: 2012 Bay County Phone Survey, Lake Research Partners



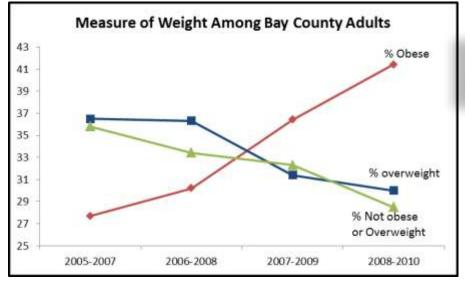
Source: 2012 Bay County Phone Survey, Lake Research Partners

**Community Health Assessment Partners:** 

McLaren Bay Region, Health Management Associates, Bay Arenac Behavioral Health

## **General Health in Bay County**

2012 Community Health Assessment Data at a Glance



The percent of Bay County Adults who are obese rose 5%

BAY COUNTY Health Department

**24%** of surveyed Adults report that they **are not physically active** during leisure time.

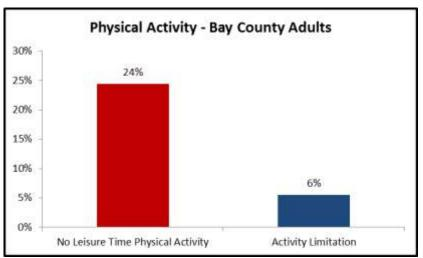
6% were not able to be physically active due to poor physical or mental health.

Source: Michigan Behavioral Risk Factor Surveillance Survey. 2010

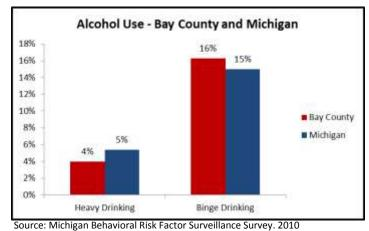
**16%** of Bay County Adults report **binging drinking** in the past 30 days, while only **5%** report **heavy drinking**.

**26%** of Bay County Adults surveyed report being **current smokers**.

Bay County has a higher smoking rate than the state of Michigan.



Source: Michigan Behavioral Risk Factor Surveillance Survey. 2010



**Smoking Behavior Among Bay County and Michigan Adults** 60% 56% 50% 50% 40% Bay County 24% 25% 30% 26% 19% Michigan 20% 10% 0% Current Smoking Former Smoking Never Smoked

Source: Michigan Behavioral Risk Factor Surveillance Survey. 2010

Community Health Assessment Partners:

McLaren Bay Region, Health Management Associates, Bay Arenac Behavioral Health